

Send all casts, sockets, files to: 9545 S John Young Parkway, Ste #100, Orlando, FL 32819 tel: (888)839-6213, fax: (800)788-9878 | cs@ossur.com | www.ossur.com

Billing & Shipping Information				
Empire's Össur Account # 470109	<u>Ship To:</u>			
Contact for ordering or delivery questions:	Clinic:			
Contact: Empire Orders	Address:			
Email: po@empire-medical.com	City/State/Zip:			
Phone: 541-245-6657	CP:			
	CP Mobile Phone:		Fax:	
	CP email:			
Empire DO Number	Ship	ping Check Priority:	Next Day Air	2nd Day

Empire PO Number:Shipping Check Priority: Next Day Air2nd DayIf no PO number, send quote to Empire at po@empire-medical.comInclude return shipping label (\$50 charge inside 48 states)

Completion of this order form with the most accurate and up-to-date information, including all patient information, measurements, and construction information enables us to provide the highest quality product for you and your patient.

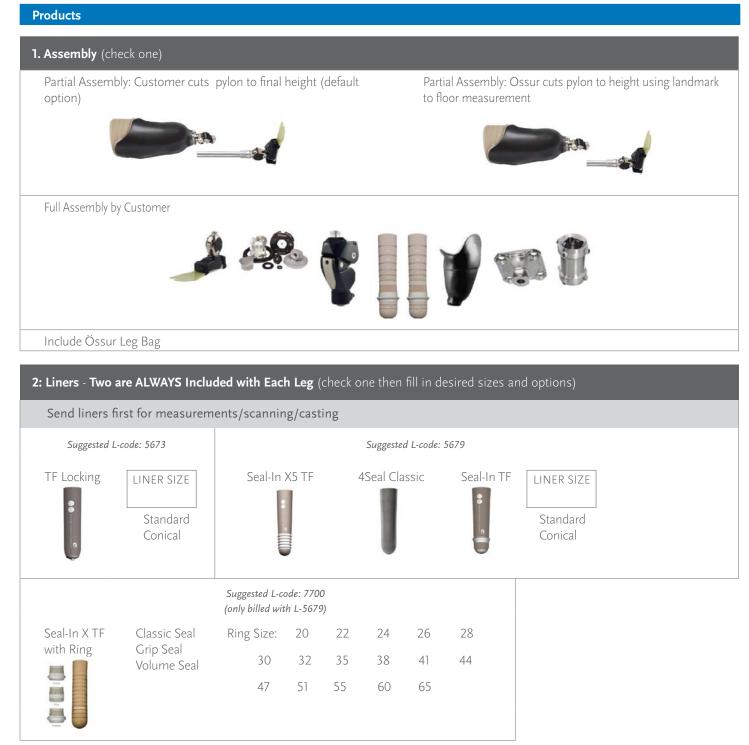
Required Patient Information												
Last Name:	Height:	ft.	in.	Impact Le	evel:	High	Mec	Low	Amputatic	n Level:	TF	KD
First Name:	Weight:		lbs.	K-Level:	K1	K2	K3	K4	Left	Right	Bilat	Order

Measurements

MEASUREMENTS**	SHAPE	DISTAL END SHAPES
IT to Floor Length: Level Tight* Loose*	Shape by Measurements Shape by cast Shape from Socket Merge scan to Brim	Cylindrical Squared Bulbous Conical
KC to Floor	Fully Modified CAD file CAD file name:	*ALIGNMENT Flexion: Adduction:
20cm 25cm 30cm	BRIM Soft IC IC Quad	*If a specific alignment isn't provided, ÖCS' standard alignment is 3° flexion & 3°adduction when using expulsion/elevated vacuum suspension or 0° flexion & 0° adduction when using locking suspension.
Journ	LINER USED	- NOTES:
**Length and circumferences are required if Össur Custom Solutions is designing the socket. If not provided and socket fit requires remake, customer is responsible for cost of remake. Cast sent to Össur Custom Solutions (optional)	Total Reduction % Ply *The reduction is average of the tight and loose circumference measurements, if both sets are	
Check here to receive foam carving for this order.		

Call to disuss before design

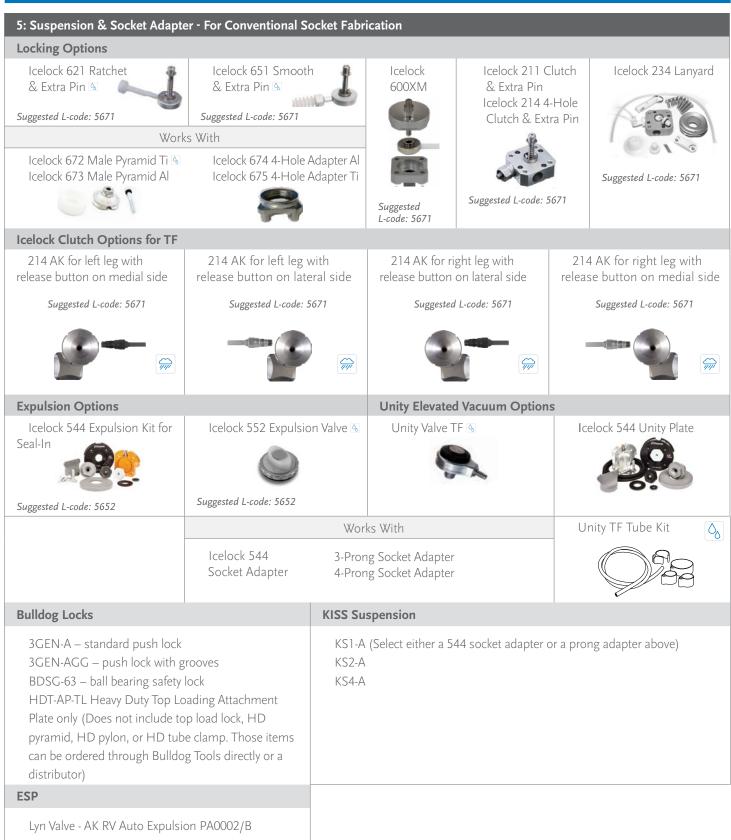
Special Fabrications								
Flexible Inner Socket Plastics Suggested L-code: 5651	Fab Custom In Suggeste	nner From Sh d L-codes: 5658 d		Other Suggested L-codes: 5658 or 5656				
Flexible EVA with Silicone (Proflex with Silicone) Flexible EVA without Silicone (Proflex without Silicone) Flexible EVA – Black (Optek Flex Comfort - Black) Flexible EVA – Optek Flex Comfort White + Black (BiLam) Modified Polyethylene (MPE) EVA (ÖssurFlex)	Lightweight Polyethylene Shore A (PeLite) 12mm (1/2") beige 5mm (3/16") beige 3mm (1/8") beige	– Firm 25 white	Stovepipe Slit in lateral side Slit in medial side	Lightweight Ethylene Vinyl Acetate (Keasy Cone) 6.5mm profile, 10mm distal				
Fab Custom Pa	d		RevoF	it				
Lightweight Polyethylene – Mediu 12mm (1/2") pink white 6mm (1/4") pink 5mm (3/16") pink Lightweight Polyethylene – Firm 2 12mm (1/2") beige whit 5mm (3/16") beige 3mm (1/8") beige Location	Fab Custom Pad on Laminated Socket Lightweight Polyethylene – Medium Shore A (Plastizote) 12mm (1/2") pink 6mm (1/4") pink 5mm (3/16") pink Lightweight Polyethylene – Firm 25 Shore A (PeLite) 12mm (1/2") beige 3mm (3/16") beige 3mm (1/8") beige Location Distal end (1/2")			RevoFit on Check Socket Suggsted L-code: 5783 RevoFit on Laminated Socket Suggsted L-code: 5783 Dial Location Distal anterior medial Distal anterior medial Proximal lateral Other (see notes below) Panel Locations M/L panels (two panels) with Pads Anterior & Posterior panels (two panels) with Pads Anterior only (one panel) with Pad Posterior only (one panel) with Pad Pad on Panel Firm Ethylene Vinyl Acetate 55 Shore A (Puff) 12mm (1/2") black Dial Location				
Windows and Doors on Check Socket Windows and Doors on Laminated Socket Fab Window(s) or cut out(s) Number: Fab panel Fab overlap door (draw window or door on cast/check socket, or use notes field below) Add strap Dacron Velcro		6mm (1/4") black Posterior "U" channel with proximal adjustability See markings on cast/socket Other (see notes below) Cosmetics Decorative Lamination on Definitive Using Fred's Legs Sle						
Notes		Össu Custom measure	omer supplied r to purchase Fred's iten er shaped foam cover (r ement chart) <i>Suggsted L</i> - metic distal end	neasurements in TF				



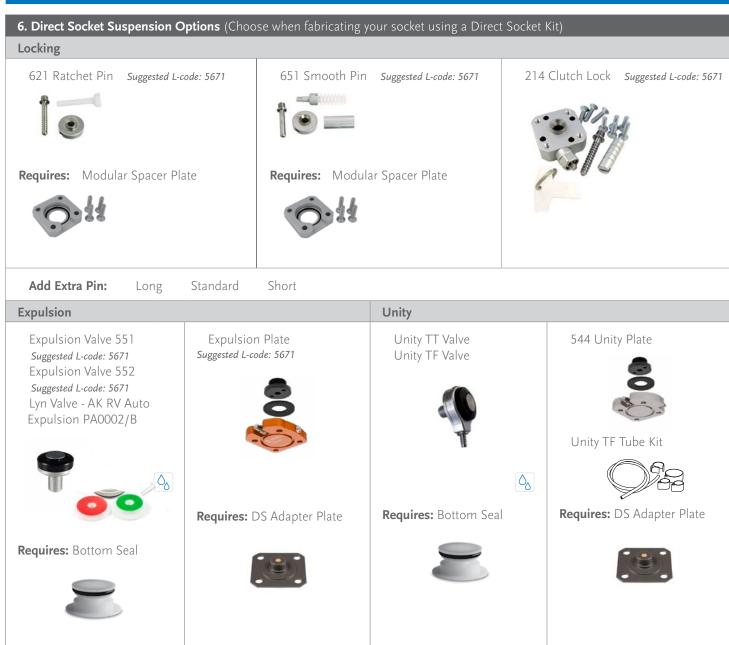
Products

Check socket ONLY package	Charles a clast a Definition made		
	Check socket + Definitive package	Definitive ONLY package	
Polyethylene terephthalate glycol (PETG) High Impact Polystyrene (Orfitrans Stiff, Thermolyn) Flexible Inner Socket	Polyethylene terephthalate glycol (PETG) High Impact Polystyrene (Orfitrans Stiff, Thermolyn) Flexible Inner Socket	Laminated, with flexible inner Flexible Inner Socket - Plastic Flexible Inner Socket - Sheet	Laminated, with flexible inner Flexible Inner Socket - Plastic Flexible Inner Socket - Sheet Material/Other (PeLite, Keasy Cone)
Flexible Inner Socket - Plastic Flexible Inner Socket - Sheet Material/Other (PeLite, Keasy Cone) Include second check socket	Flexible Inner Socket - Plastic Flexible Inner Socket - Sheet Material/Other (PeLite, Keasy Cone) Include second check socket	Material/Other (PeLite, Keasy Cone) Laminated no flexible inner	Laminated no flexible inner
		NOTE: Exact Material select needed until the definitive for	ion is on definitive order form and not orm is ready for submission
Direct Socket TF			
Brim Size: 36 38 40 67 70	42 44 46 48.5	51 53.5 56	58.5 61 64
	Fiberglass black resir	n Fiberglass neutra	l resin Basalt Carbon
5" Material Kit (standard distal connect	Ŭ	0	
7" Material Kit (400 ml resin) Medium Distal Large Distal (Most Common)			
9" Material Kit - Large Distal (400 ml re	sin)		
4. Optional: Connect TF Package Kit			
Connect TF Kit			
Select your Size: Medium Short Medium Standard Large Short		Note: Connect TF is only available as an option when purchased with Iceross TF Locking liner(s), AKOS, and Relax. One Connect TF socket kit per order. Connect TF includes integrated 200 series	
Large Standard	l 🎏 🛫 🖉 ch	utch lock.	
Left Right			





Products



🚯 Waterproof rated Össur products provide permanent protection against harmful ingress of fresh, salt or chlorinated water, even after submersion.

7. Endo		ck all that	apply for a single prosthesis)		
	4-Hole Adapters		Double Adapters		Single Adapters
	4-Hole Male	~~~~~~~~~~~~~~~~~~~~~~~~~~~~~~~~~~~~~~	Female Double Adapter 32mm	Sini Oo	Male Single Adapter
-	4-Hole Female	$\widehat{f}_{\mu\nu} = \widehat{f}_{\nu}$	Female Double Adapter 45mm		Male Single Adapter
	4-Hole Male w/ Rotation	(m) ()	Female Double Adapter 60mm		Female Single Adapter 💮 👌
	4-Hole Male w/ 8mm Ax Offset	\diamond	Female Double Adapter 75mm	6 6 6	Female Single Adapter
	4-Hole Female w/ Rotation	~~~~~~~~~~~~~~~~~~~~~~~~~~~~~~~~~~~~~~	Pylon Kits		Other:
0.0	4-Hole Female Pyramid		Female Kit Short		Pylons
	20/20 Offset 10° Right	\circ	Female Kit Long	<u>с</u>	Female Short 💮 🖉
	4-Hole Female Pyramid	0		$\mathcal{O}_{\mathcal{O}}$	Female Long 💮 🔾
	20/20 Offset 10° Left		Height Adjustable Pylons		Tube Clamps
	Prong Adapters		Standard		Male Tube Clamp 🔗 🔇
¥	4-Prong Socket Adapter	\diamond	Long		Female Tube Clamp
4	3-Prong Socket Adapter	\circ	Torsion Shock Adaptor (Extra Co	ct)	4-Hole Tube Clamp
6	Male Pyramid Insert for Prong		Torsion Shock Adapter	Torsion Shock Adapter (Extra Cost)	
	Female Pyramid Insert for Prong	<u> </u>	Suggested L-codes: 5984 and 5988	<i>~</i>	 with Aluminium adaptors unless specified. * Patients between 220-365lb will be
			Rotation Adapter (Extra Cost		provided with Titanium adaptors.
	Female Pyramid Insert for Prong LP	\circ	Knee Rotation Adapter (not included in package price) Suggested L-code: 5926		Please check this box if you would prefer titanium adapters.
sur ma	y select different components t	o fit your di	nensions if necessary. If you do not want	Össur t	to make any changes, check this box:
8: Knee	e (check one)		*Knee locking/re		ole guides will be laminated into the socket if provid OCS unless requested differently on an order form
Ì	Suggested L-codes: 5811 Locking Knee	58.	50 and 5925 5850 ar	ed L-code: d 5925 nce Kne	s: 5812, Suggested L-codes: 5611, 5845 and 5850
Ì.	Suggested L-codes: 5814, 5845 and 5850 Total Knee 2000 A835300 Pyramid Top Extension Assist	58.	45 and 5850 5845 ar	ed L-code: ad 5850 o Knee	ss: 5840, Suggested L-codes: 5814, 5845 and 5850 Total Knee 2100 A835300 Pyramid Top Extension Assist

Suggested L-codes: 5828, 5845 and 5925 Mauch Knee Mauch Knee Plus[†]

option

w/ Male Pyramid w/ Loop Adapter Suggested L-codes: 5828, 5845, 5848, 5850, 5856 and 5925

Rheo Knee

and 5925

Suggested L-codes: 5828,

5845, 5848, 5850, 5856

Rheo Knee XC





option

CLEAR FORM

Products				
9: Foot: With	n or Without Unity (check	one and fill out the option:	s below)	
No Foot	Foot Options: Foot Size:	cm. Category (1-9)) Left Right Foot Shell:	Beige Brown
		Suggested L-Codes [†]		Suggested L-Codes [†]
Ĵ	Balance Foot S 🕓 with Unity	5972, 5986 5781*	Balance Foot S Torsion S with Unity	5972, 5984, 5988 5781*
1	Balance J with Unity	5976 5781*	K2 Sensation with DP Flexion with Unity	5972, 5986 5972, 5968 5781*
	Pro-Flex ST 🔕 with Unity 🕓	5981, 5986 5781*	Assure with Unity	5981 5781*
	Pro-Flex LP Torsion with Unity	5981, 5984, 5988 5781*	Vari-Flex with Unity	5981 * 5781*
	Pro-Flex Pivot with Unity	5999, See Össur reimbursement guide	Pro-Flex LP S with Unity S	5981, 5986 5781*
	Pro-Flex LP Align	5981, 5986, 5990	Proprio Foot with Unity	5973 * 5781 *
J	ReFlex Shock with Unity	5987 * 5781*	ReFlex Rotate with Unity	5987‡, 5984‡ 5781*
	Pro-Flex XC 🕓 with Unity 🕓	5981‡ 5781*	Pro-Flex XC Torsion with Unity	5987‡, 5984‡ 5781*
	Pro-Flex Modular 🐼	5980*, 5986*	Desired build height (mm): With foot cover on. No return or exchange after foot is cut. Foot Size 22-24cm 25-27cm 28-30cm	Build Height Min Max 157mm 313mm 168mm 327mm 176mm 340mm

Waterproof rated Össur products provide permanent protection against harmful ingress of fresh, salt or chlorinated water, even after submersion. *Unity code added to other codes, e.g. Proprio Foot with Unity: 5973, 5781.

[†]The responsibility for accurate coding lies solely with the healthcare provider, Össur assumes no responsibility or liability for the provider's coding decisions. [‡]PDAC approved.

CLEAR FORM

8 of 10



ÖSSUR CUSTOM SOLUTIONS 9545 S JOHN YOUNG PARKWAY, STE #100 | ORLANDO, FL 32819 TEL (888) 839-6213, FAX (407) 367-3695

CS@OSSUR.COM | OSSUR.COM

ÖSSUR. 03.2024. CRE-17497

Send all casts, sockets, files to: 9545 S John Young Parkway, Ste #100, Orlando, FL 32819 | tel: (888)839-6213, fax: (800)788-9878 | cs@ossur.com | www.ossur.com

Billing & Shipping Information		
Empire's Össur Account # 470109	<u>Ship To:</u>	
Contact for ordering or delivery questions:	Clinic:	
Contact: Empire Orders	Address:	
Email: po@empire-medical.com	City/State/Zip:	
Phone: 541-245-6657	CP:	
	CP Mobile Phone:	Fax:
	CP email:	
Empire PO Number:	Shipping Che	
If no PO number, send quote to Empire at po@empire-medical.com	Include return shi	pping label (\$50 charge inside 48 states)

Completion of this order form with the most accurate and up-to-date information, including all patient information, measurements, and construction information enables us to provide the highest quality product for you and your patient.

ast Name:	First Name:		We	ight:	lbs.	Impact Level: High	Medium	Low
mputation Level: AK KD	K-Level: K1 K2	K3 K4	Left: Rig	ht: Bi	lat Order:			
efinitive Socket						■ Call to discuss	before fal	oricati
TF Measurements	for Cover	From Socket Fully Modifie		ist	From CAD/	AOP file dated:		
T to Floor	6" above Knee Center Circ	Lamination						
C to Floor	Knee Center Circ	Carbon Decorative Fred's Legs	Bas Lamination Sleeve			avy Duty Lamination or (PRS Pigment 1-		
	Calf Circ	Customer supplied Össur to purchase Fred's item:						
$\left \begin{array}{c} 1 & u_1 \\ 1 & u_$		Alignment						
	Ankle Circ	Transfer				Use Angles		
		Transfer an Use Lines	d zero out			Flexion		
		Other Adduction			Adduction			
odifications								
	Socket Sizing					ic Height (optional	D	



Send all casts, sockets, files to: 9545 S John Young Parkway, Ste #100, Orlando, FL 32819 | tel: (888)839-6213, fax: (800)788-9878 | cs@ossur.com | www.ossur.com

	Special Fabrications		
Flexible Inner Socket Plastics Suggested L-code: 5651	Fab Custom Inner From Sl Suggested L-codes: 5658	Other Suggested L-codes: 5658 or 5656	
Flexible EVA with Silicone (Proflex with Silicone) Flexible EVA without Silicone (Proflex without Silicone) Flexible EVA – Black (Optek Flex Comfort - Black) Flexible EVA – Optek Flex Comfort White + Black (BiLam)	Lightweight Polyethylene – Firm 25 Shore A (PeLite) 12mm (1/2") beige white 5mm (3/16") beige 3mm (1/8") beige	Stovepipe Slit in lateral side Slit in medial side	Lightweight Ethylene Vinyl Acetate (Keasy Cone) 6.5mm profile, 10mm distal
Modified Polyethylene (MPE) EVA (ÖssurFlex)			

Fab Custom Pad	RevoFit Suggested L-code: 5783
Lightweight Polyethylene – Medium Shore A (Plastizote) 12mm (1/2") pink white 6mm (1/4") pink 5mm (3/16") pink	Dial Location Distal anterior medial Proximal lateral Other (see notes below)
Lightweight Polyethylene – Firm 25 Shore A (PeLite) 12mm (1/2") beige white 5mm (3/16") beige 3mm (1/8") beige	Panel Locations M/L panels (two panels) with Pads Anterior & Posterior panels (two panels) with Pads Anterior only (one panel) with Pad Posterior only (one panel) with Pad
Location Distal end (1/2") Other (see notes below)	Pad on Panel Firm Ethylene Vinyl Acetate 55 Shore A (Puff)
Windows and Doors	12mm (1/2") black
Fab Window(s) or cut out(s) Number: Fab panel Fab overlap door (draw window or door on cast/check socket, or use notes field below) Add strap	10mm (3/8") black 6mm (1/4") black Posterior "U" channel with proximal adjustability See markings on cast/socket
Dacron Velcro	Other (see notes below)
Cosmetics	Notes

Decorative Lamination on Definitive Using Fred's Legs Sleeve Customer supplied Össur to purchase Fred's item:

Customer shaped foam cover (measurements in TF measurement chart) Suggested L-codes: 5705 or 5706 Fab cosmetic distal end